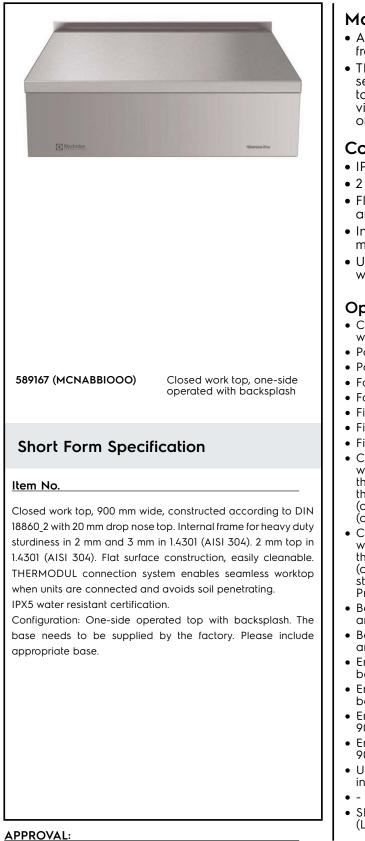


Modular Cooking Range Line thermaline 90 - 900 mm Closed Work top, 1 Side with Backsplash



ITEM #		
MODEL #		
NAME #		
SIS #		
AIA #		

Main Features

- All major components may be easily accessed from the front.
- THERMODUL connection system creates a seamless work top when units are connected to each other thus avoiding soil penetrating vital components and facilitating the removal of units in case of replacement or service.

Construction

- IPX5 water resistance certification.
- 2 mm top in 1.4301 (AISI 304).
- Flat surface construction with minimal hidden areas to easily clean all surfaces
- Internal frame for heavy duty sturdiness in 2 mm and 3 mm in 1.4301 (AISI 304).
- Unit constructed according to DIN 18860 2 with 20 mm drop nose top.

Optional Accessories

- Connecting rail kit for appliances PNC 912499 with backsplash, 900mm
- PNC 912527 • Portioning shelf, 900mm width
- PNC 912557 • Portioning shelf, 900mm width
- Folding shelf, 300x900mm PNC 912581
- Folding shelf, 400x900mm PNC 912582
- Fixed side shelf, 200x900mm PNC 912589
- Fixed side shelf, 300x900mm PNC 912590
- Fixed side shelf, 400x900mm PNC 912591
- Connecting rail kit for appliances PNC 912981 with backsplash: modular 90 (on the left) to ProThermetic tilting (on the right), ProThermetic stationary (on the left) to ProThermetic tilting (on the right)
- Connecting rail kit for appliances PNC 912982 with backsplash: modular 90 (on the right) to ProThermetic tilting (on the left), ProThermetic stationary (on the right) to ProThermetic tilting (on the left)
- Back panel, 900x700mm, for tops PNC 913014 and units with backsplash
- Back panel, 900x800mm, for tops PNC 913027 and units with backsplash
- Endrail kit, flush-fitting, with PNC 913117 backsplash, left
- Endrail kit, flush-fitting, with PNC 913118 backsplash, right
- Endrail kit (12.5mm) for thermaline PNC 913208 90 units with backsplash, left
- Endrail kit (12.5mm) for thermaline PNC 913209 90 units with backsplash, right
- U-clamping rail for back-to-back PNC 913226 installations with backsplash
- PNC 913232 - NOT TRANSLATED -
- SIDE PANEL TL90 WALL MOUNT. PNC 913636 (L) H400

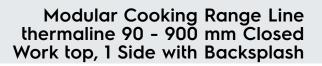


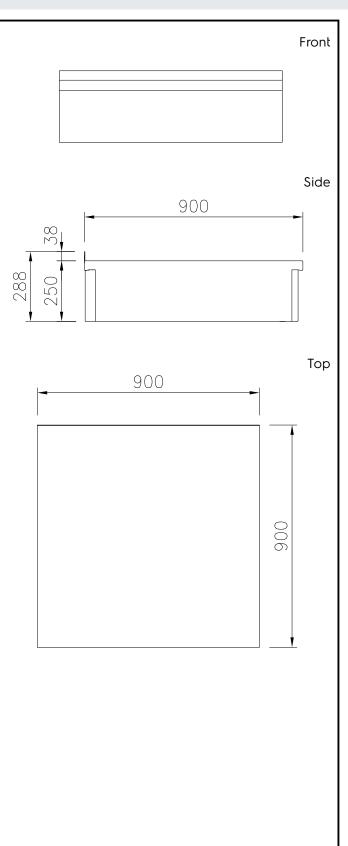


- SIDE PANEL TL90 WALL MOUNT. (R) PNC 913637 H400
- SIDE PANEL TL90 WALL MOUNT. (L) PNC 913638

- SIDE PANEL TL90 WALL MOUNT. (R) PNC 913639
- ADD. WALL MOUNT. FIXATION USA PNC 913640
- TL85/90 WALL MOUNTING KIT TOP PNC 913653 □
 900MM







Key Information:

External dimensions, Width:589167 (MCNABBIOOO)900 mmExternal dimensions, Depth:900 mmExternal dimensions, Height:250 mmNet weight:32 kg

Modular Cooking Range Line thermaline 90 - 900 mm Closed Work top, 1 Side with Backsplash

The company reserves the right to make modifications to the products without prior notice. All information correct at time of printing.